DURALIE COAL MINE

Quarterly Compliance Monitoring June 2021

Prepared for:

Duralie Coal Ltd



PREPARED BY

June 2021

SLR Consulting Australia Pty Ltd ABN 29 001 584 612 10 Kings Road New Lambton NSW 2305 Australia (PO Box 447 New Lambton NSW 2305) T: +61 2 4037 3200

E: newcastleau@slrconsulting.com www.slrconsulting.com

BASIS OF REPORT

This report has been prepared by SLR Consulting Australia Pty Ltd (SLR) with all reasonable skill, care and diligence, and taking account of the timescale and resources allocated to it by agreement with Duralie Coal Ltd (the Client). Information reported herein is based on the interpretation of data collected, which has been accepted in good faith as being accurate and valid.

This report is for the exclusive use of the Client. No warranties or guarantees are expressed or should be inferred by any third parties. This report may not be relied upon by other parties without written consent from SLR.

SLR disclaims any responsibility to the Client and others in respect of any matters outside the agreed scope of the work.

DOCUMENT CONTROL

Reference	Date	Prepared	Checked	Authorised
630.11772-R16-v0.1	4 August 2021	Martin Davenport	Shannon Harvey	Martin Davenport



CONTENTS

1	INTRODUCTION	4
2	DCM NOISE LIMITS	4
2.1	EPL Noise Limits	4
2.2	Project Approval Noise Limits	5
2.3	Low Frequency Noise	6
3	OPERATIONAL NOISE MONITORING METHODOLOGY	6
3.1	General Requirements	6
3.2	Methodology – Operator-attended Noise Monitoring Locations	6
4	RESULTS	8
4.1	Operator-attended Monitoring – DCM Operational Activity	8
4.1.1	Operator-attended Noise Survey Results	8
5	PERFORMANCE ASSESSMENT	. 10
6	SLEEP DISTURBANCE	. 10
7	CONCLUSION	. 11
DOCUN	MENT REFERENCES	
TABLES		
Table 1 Table 2 Table 3 Table 4 Table 5	EPL Noise Limits for the Nominated Attended Noise Monitoring Locations	6 9 .10
FIGURES		
Figure 1	Duralie Coal Mine Attended Monitoring Locations	7

APPENDICES

Appendix A Acoustic Terminology Appendix B Operator Attended Noise Survey Charts



1 Introduction

Duralie Coal Pty Limited (DCPL), a wholly owned subsidiary of Yancoal Australia Limited (Yancoal), has commissioned SLR Consulting Australia Pty Ltd (SLR) to conduct quarterly noise monitoring for the Duralie Coal Mine (DCM) operations guided by the requirements of the *Duralie Coal Mine Noise Management Plan* (NMP), Document No. NMP-R06-A, dated May 2018. This report presents the results and findings from operator-attended operational noise monitoring conducted Friday 25 June 2021.

The objectives of the noise monitoring programme for this operating period were as follows:

- Conduct one round of external operator-attended noise measurements during operational periods at
 four nominated locations listed in Project Approval, representative of receivers located in the north,
 west and south directions from the DCM. The monitoring locations are NM1, NM4, NM5, and NM6.
- The site currently only operates during the daytime period and during the night-time period (early morning) from 6:30 am to 7:00 am. Given the brief operating window during the night-time period only one (1) noise monitoring survey can be completed.
- Quantify all sources of noise within each of the attended noise surveys, including measured and/or
 estimated contribution and maximum level of individual noise sources.
- Assess the noise emissions from the DCM and determine compliance with respect to the limits contained in the NMP.

This report uses specialist acoustic terminology. An explanation of common terms is provided in Appendix A.

2 DCM Noise Limits

2.1 EPL Noise Limits

The site specific noise limits of sub-section L4.1 of Section L4 *Noise Limits* of the EPA's Environment Protection Licence (EPL), EPL 11701 dated 8 November 2017, for the five nominated attended noise monitoring locations, are summarised in **Table 1**.

Table 1 EPL Noise Limits for the Nominated Attended Noise Monitoring Locations

Locality	LAeq(15minute)			LA1(1minute)
	Daytime	Evening	Night-time	Night-time
NM1 Woodley	35	35	35	45
NM4 Fisher-Webster	35	35	37	45
NM5 Moylan	35	35	35	45
NM6 - Oleksiuk and	35	35	39	45
Carmody				



Page 4

Additional conditions relating to the noise monitoring location and applicable meteorological conditions are outlined in sub-sections L4.2 (a) and L4.8 of EPL 11701 and are summarised below.

L4.2 (a) with the L_{eq} (15-minute) noise limits in condition 4.1, the noise measurement equipment must be located:

Approximately on the property boundary, where any dwelling is situated 30 metres or less from the property boundary closest to the premises; or

Within 30 metres of a dwelling façade, but not closer than 3 m, where any dwelling on the property is situated more than 30 metres from the boundary closest to the premises.

Noise from the premises is to be measured at a distance within 30 metres of the locations identified in L4.1 to determine compliance with this condition.

L4.8 The noise limits set out in condition in L4.1 apply under all meteorological conditions except for the following:

- a) wind speeds greater than 3 metres/second at 10 metres above ground level; or
- b) Temperature Inversion conditions up to 3 degrees Celsius/100m and wind speeds greater than 2 metres/second at 10 metres above the ground level; or
- c) Temperature inversion conditions greater than 3 degrees Celsius/100m.

2.2 Project Approval Noise Limits

The Project approval conditions relating to the noise limits are as follows:

Noise Criteria

2. Except for the land referred to in Table 1, the Proponent shall ensure that the noise generated by the project does not exceed the criteria in Table 2 at any residence on privately-owned land or on more than 25 percent of any privately-owned land.

Table 2: Noise criteria dB(A)

	Day	Evening	Night		
Location	L _{Aeq(15 minute)}	L _{Aeq(15 minute)}	L _{Aeq(15 minute)}	L _{A1(1 minute)}	
172 - Lyall	35	39	40	45	
126 – Hamann Pixalu PL	35	35	39	45	
123 - Oleksiuk & Carmody					
173 - Trigg & Holland	35	36	37	45	
116 - Weismantel					
127 – Fisher-Webster	35	35	37	45	
131(1) - Relton					
180 (1) - Thompson	35	36	36	45	
95 - Smith & Ransley	35	35	36	45	
144 - Wielgosinski					
169 - Williams	35	36	35	45	
177 - Thompson					
All other privately-owned land	35	35	35	45	

NULES.

- Noise generated by the project is to be measured in accordance with the relevant procedures and exemptions (including certain meteorological conditions) of the NSW Industrial Noise Policy; and
- For this condition to apply, the exceedences of the criteria must be systemic.



Page 5

2.3 Low Frequency Noise

The 'Duralie Modification Noise and Blasting Assessment' (prepared by SLR Consulting Australia dated 9 July 2014) included a low frequency analysis of C and A weighted intrusive noise levels in accordance with the NSW *Industrial Noise Policy* (INP) requirements. The assessment indicated that there is no dominant low-frequency content relating to noise emissions from the DCM.

At all locations DCM was either not audible or significantly below the relevant noise criteria and low frequency noise is therefore not addressed further in this report. The results of the operator attended noise measurements presented in **Section 3**.

3 Operational Noise Monitoring Methodology

3.1 General Requirements

All acoustic instrumentation employed throughout the monitoring programme has been designed to comply with the requirements of AS IEC 61672.1 - 2004 *Electroacoustics—Sound level meters — Specifications*, AS IEC 61672.2-2004, AS IEC 61672.3-2004 and carried current NATA or manufacturer calibration certificates. Instrument calibration was checked before and after each measurement survey, with the variation in calibrated levels not exceeding ± 0.5 dBA.

3.2 Methodology – Operator-attended Noise Monitoring Locations

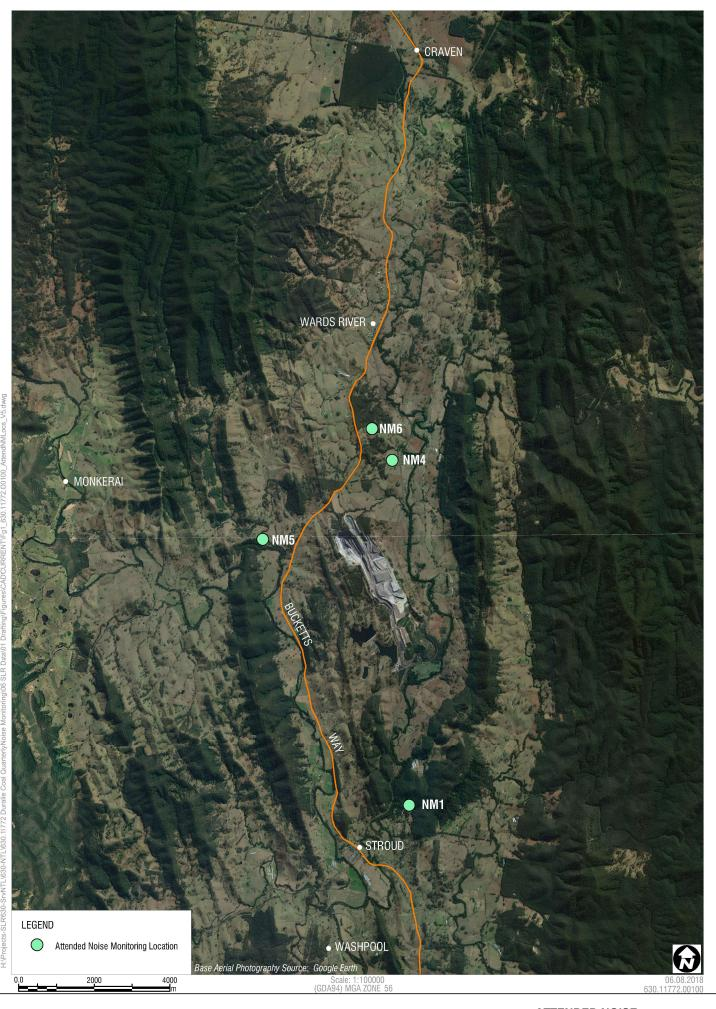
Noise monitoring was conducted guided by the requirements of the NMP. Operator-attended noise measurements were conducted during the day period for 15 minutes per period at each of the four nominated noise monitoring locations. An operator attended noise measurement was also conducted at one of the four nominated noise monitoring locations during the night-time period for a minimum of 15 minutes. The details of the operator-attended noise monitoring locations are contained within **Table 2** and shown in **Figure 1**. During the operator attended noise measurements, the character and relative contribution of ambient noise sources along with the mine contributions were noted.

Table 2 DCM Operational Noise Monitoring Locations

Monitoring	Receiver	Resident / Owner	Monitoring Location - MGA Zone 56		
Location Type			Easting (m)	Northing (m)	
NM1	Residence	Woodley ¹	400644	6421907	
NM4	Residence	Fisher-Webster	396790	6428961	
NM5	Residence	Moylan	396770	6428945	
NM6	Residence	Oleksiuk and Carmody	399661	6431862	

Note 1: Woodley property has changed ownership but will retain the title of 'Woodley' until a License revision.





Sheet Size: A4

SLR

www.strconsultingaustralia.com.au PH: 61 2 4037 3200

ATTENDED NOISE MONITORING LOCATIONS

The objective of the DCM operational operator-attended noise monitoring was to measure the maximum (Lamax) and the Laeq(15minute) noise level contributions at the nearest potentially affected receptors to determine the noise contribution of mining activities associated with Duralie Coal Mine operations over a 15 minute measurement period. In addition, the operator quantifies and characterises the overall levels of ambient noise in the area (i.e. Lamax, La1, La10, La90, and Laeq) over the 15 minute measurement interval. Operator-attended noise measurements were conducted using a one-third octave integrating Brüel & Kjær Type 2270 sound level meter (s/n 2697354).

4 Results

4.1 Operator-attended Monitoring – DCM Operational Activity

Operator-attended noise measurements were conducted during the day and night period on Friday 25 June 2021. Results of the operator-attended noise surveys at NM1, NM4, NM5, NM6 are provided in **Table 3**.

A summary of the results for the operator-attended noise monitoring are displayed graphically in **Appendix B**. Charts of the noise surveys show Lamax, Laeq, and Laeq(≤1.25kHz) in 1-second intervals throughout the monitoring survey.

Ambient noise levels presented include all noise sources such as transport (roads, rail and aircraft), fauna (insects, frogs, birds, and bats), farm animals, the natural environment (wind in trees), domestic noises, other industrial operations as well as Duralie Coal Mine noise emissions.

Weather data during the monitoring period has been obtained from the weather station located on the Duralie Coal Mine site. Where this data was not available meteorological conditions have been estimated based on observed conditions during the monitoring period.

The tables provide the following information:

- Date and start time, operator and equipment details.
- Monitoring location.
- Wind velocity (m/s) and temperature (°C) at the measurement location.
- Typical maximum (LAmax) and contributed LAeq(15minute) noise levels.

4.1.1 Operator-attended Noise Survey Results

Results of the operator-attended noise surveys at all monitoring locations are provided in **Table 3**. Monitoring location NM1 represents residential receptors located to the south of the site. Due to access restrictions noise monitoring was conducted at the entrance to the property.



Table 3 Daytime Operator Attended Noise Survey Results

Location Date/Start Time/	Primary Noise Descriptor dBA (15 minute)					Description of Noise Emissions and Typical		
	Weather	LAmax	LA1	LA10	LA90	LAeq	LAeq (≤1.25kHz)	Maximum Noise Levels (dBA)
NM1	25/06/2021 10:10 17°C 1.2 m/s E	85	69	45	26	59	58	Site related noise events: DCM: Inaudible Other noise events: Road traffic 80-85 Insects 28-30 Birdsong 35-52
NM4 (Night)	25/06/2021 06:38 13°C 1 m/s WSW	62	53	41	27	40	36	Site related noise events: DCM: Inaudible Other noise events: Road traffic 32-45 Birdsong 40-52 Livestock 48-62
NM4	25/06/2021 07:52 12°C 1.6 m/s NW	66	59	52	35	48	45	Site related noise events: DCM: Inaudible Other noise events: Road traffic 37-47 Birdsong 43-50 Livestock 35-66 Train 63 Aeroplane 48-56
NM5	25/06/2021 07:25 12°C 1.1 m/s NW	51	47	42	36	40	38	Site related noise events: DCM: Inaudible Other noise events: Road traffic 37-42 Birdsong 40-51
NM6	25/06/2021 08:16 13°C 1.1 m/s E	52	45	39	31	36	34	Site related noise events: DCM: Audible Dozer 25-36 LAeq(15minute) contribution 27 dBA Other noise events: Birdsong 43-52 Livestock 45 Road traffic 33-38

NM1

- DCM operations were inaudible during the operator-attended survey at this location.
- The ambient noise environment at the monitoring location generally consisted of road traffic as well as natural sources such as insects and birdsong.

NM4

- DCM operations were inaudible during the day and night-time operator-attended survey at this location.
- The ambient noise environment at the monitoring location generally consisted of natural sources such as birdsong and livestock as well as road traffic noise.



Page 9

NM₅

- DCM operations were inaudible during the operator-attended survey at this location.
- The ambient noise environment at the monitoring location generally consisted of natural sources such as birdsong as well as road traffic noise.

NM6

- DCM operations were audible during the operator-attended survey at this location consisting of occasional noise from a dozer. DCM operations generated an LAeq(15minute) noise contribution of 27 dBA at the monitoring location.
- The ambient noise environment at the monitoring location generally consisted of road traffic noise as well as natural sources such as birdsong.

5 Performance Assessment

Results of the operator-attended noise measurements compared with the relevant noise criteria contained in the Project Approval and EPL 11701 are given in **Table 4**.

Table 4 Performance Assessment – Operations

Location	Estimated DCM LAeq(15minute) Contribution dBA	Noise Criteria LAeq(15minute) dBA	Compliance
NM1	I/A¹	35	Yes
NM4 (day time)	I/A	35	Yes
NM4 (night-time)	I/A	37	Yes
NM5	I/A	35	Yes
NM6	27	35	Yes

^{1.} I/A = Inaudible

6 Sleep Disturbance

Results of the night period sleep disturbance measurements compared with the relevant noise criteria contained in the Project Approval and EPL 11701 are given in **Table 5**.

Table 5 Performance Assessment – Sleep Disturbance

Location	DCM LA1(1minute) Contribution	Noise Criteria LA1(1minute)	Compliance
NM4	I/A	45	Yes

Results presented in **Table 4** and **Table 5** indicate that compliance with the relevant criteria was achieved at all operator-attended monitoring locations.



7 Conclusion

SLR has conducted quarterly noise monitoring for the DCM guided by the requirements of the NMP.

Operator-attended operational noise monitoring was conducted at four locations on Friday 25 June 2021. The assessment of daytime and night-time operational noise emissions found DCM to be compliant with the relevant criteria contained within the DCM PA and EPL.



APPENDIX A

Acoustic Terminology



The following is a brief description of the acoustic terminology.

Acoustic Terminology	Description
'A' Weighted	Frequency filter applied to measured noise levels to represent how humans hear sounds.
dBA	'A' Weighted overall sound pressure level.
L90 , L10, L1	A statistical measurement giving the sound pressure level which is exceeded for the given percentile of an observation period, i.e., L90 is the level which is exceeded for 90 percent of an observation period. L90 is commonly referred to as the background sound level.
LAmax	Highest value of the A-weighted sound pressure level with a specified time weighting that occurs during a given event.



APPENDIX B

Operator-attended Noise Survey Charts



Figure B1 – Day Period – NM1 Operator Attended Noise Survey Results

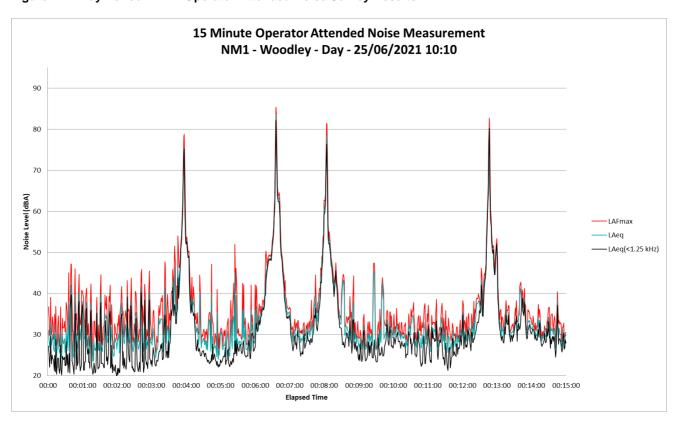


Figure B2 – Day Period – NM4 Operator Attended Noise Survey Results

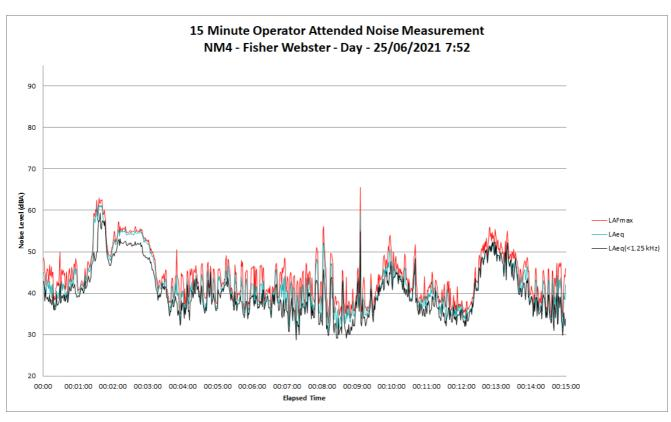




Figure B3 - Night Period - NM4 Operator Attended Noise Survey Results

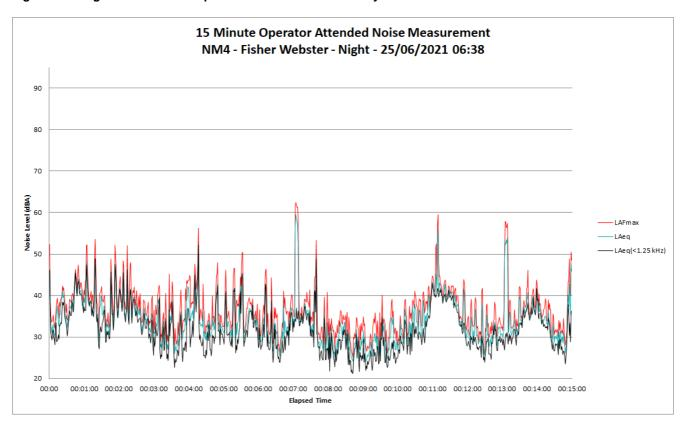


Figure B4 – Day Period – NM5 Operator Attended Noise Survey Results

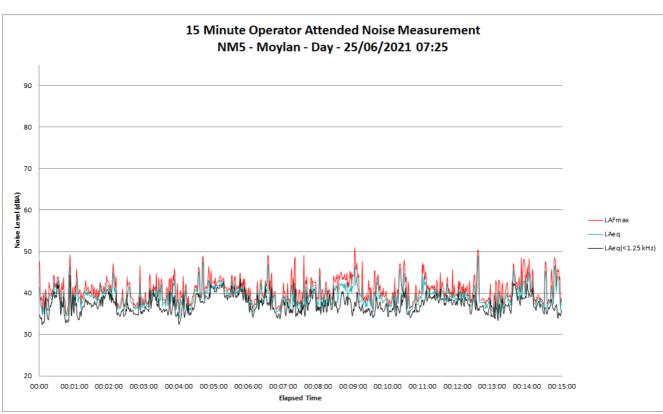
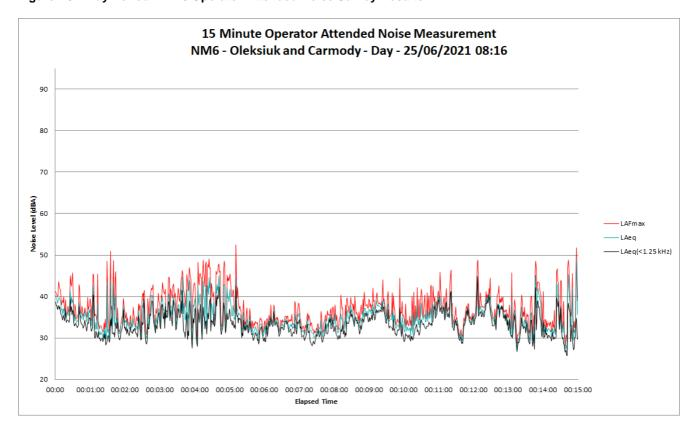


Figure B5 – Day Period – NM6 Operator Attended Noise Survey Results





ASIA PACIFIC OFFICES

BRISBANE

Level 2, 15 Astor Terrace Spring Hill QLD 4000

Australia

T: +61 7 3858 4800 F: +61 7 3858 4801

MACKAY

21 River Street Mackay QLD 4740

Australia

T: +61 7 3181 3300

SYDNEY

Tenancy 202 Submarine School Sub Base Platypus 120 High Street North Sydney NSW 2060

Australia

T: +61 2 9427 8100 F: +61 2 9427 8200

AUCKLAND

68 Beach Road Auckland 1010 New Zealand T: 0800 757 695

CANBERRA

Australia

GPO 410 Canberra ACT 2600

T: +61 2 6287 0800 F: +61 2 9427 8200

MELBOURNE

Level 11, 176 Wellington Parade East Melbourne VIC 3002

Australia

T: +61 3 9249 9400 F: +61 3 9249 9499

TOWNSVILLE

12 Cannan Street South Townsville QLD 4810

Australia

T: +61 7 4722 8000 F: +61 7 4722 8001

NELSON

6/A Cambridge Street Richmond, Nelson 7020

New Zealand T: +64 274 898 628

DARWIN

Unit 5, 21 Parap Road Parap NT 0820 Australia

T: +61 8 8998 0100 F: +61 8 9370 0101

NEWCASTLE

10 Kings Road New Lambton NSW 2305

Australia

T: +61 2 4037 3200 F: +61 2 4037 3201

WOLLONGONG

Level 1, The Central Building UoW Innovation Campus North Wollongong NSW 2500

Australia

T: +61 2 4249 1000

GOLD COAST

Level 2, 194 Varsity Parade Varsity Lakes QLD 4227

Australia

M: +61 438 763 516

PERTH

Ground Floor, 503 Murray Street

Perth WA 6000 Australia

T: +61 8 9422 5900 F: +61 8 9422 5901

